

HT MEDIA LIMITED

Regd. Office: Hindustan Times House

18-20, Kasturba Gandhi Marg

New Delhi - 110001

Tel.: 66561234 Fax: 66561270

www.hindustantimes.com

E-mail: corporatedept@hindustantimes.com CIN: L22121DL2002PLC117874

Ref: HTML/CS/02/2021 October 30, 2021

BSE Limited The National Stock Exchange of India Limited

P.J. Towers Exchange Plaza, C/1, G Block Dalal Street Bandra-Kurla Complex, Bandra (E)

<u>MUMBAI – 400 001</u> <u>Mumbai – 400 051</u>

Scrip Code: 532662 Trading Symbol: HTMEDIA

Dear Sirs,

Sub: Newspaper advertisement- Regulation 47 of SEBI (Listing Obligations and

Disclosure Requirements) Regulations, 2015

Re: Un-audited financial results (UFRs) for the quarter and half-year ended on

30th September, 2021

Please find enclosed herewith copy of relevant page of "Mint" (English - all editions) and "Hindustan" (Hindi - Patna, Delhi NCR, Lucknow, Ranchi and Dehradun editions) newspapers (published today i.e. 30th October, 2021) depicting UFRs of the Company for the quarter and half-year ended 30th September, 2021, as approved by the Board of Directors.

This is for your information and record.

Thanking you,

Yours faithfully,

For HT Media Limited

(Dinesh Mittal)

Group General Counsel & Company Secretary

Encl: As above





ESCORTS LIMITED

Phone: 0129-2250222, Fax: 0129-2250060 | E-mail: corpsl@escorts.co.in, Website: www.escortsgroup.com Registered Office: 15/5, Mathura Road, Faridabad-121 003, Haryana | CIN-L74899HR1944PLC039088

Extract of Unaudited Standalone And Consolidated Financial Results for the Quarter and Six Months ended September 30, 2021

													₹ In Crores
			Standalone Results					Consolidated Results					
SI.	Particulars S	3 Months ended	3 Months ended	3 Months ended	6 months ended	6 months ended	Year ended	3 Months ended	3 Months ended	3 Months ended	6 months ended	6 months ended	Year ended
No.		September 30, 2021	June 30, 2021	September 30, 2020	September 30, 2021	September 30, 2020	March 31, 2021	September 30, 2021	June 30, 2021	September 30, 2020	September 30, 2021	September 30, 2020	March 31, 2021
		Unaudited	Unaudited	Unaudited	Unaudited	Unaudited	Audited	Unaudited	Unaudited	Unaudited	Unaudited	Unaudited	Audited
1	Total revenue from operations	1,662.26	1,671.49	1,639.70	3,333.75	2,701.33	6,929.29	1,673.85	1,701.79	1,654.18	3,375.64	2,743.44	7,014.42
2	Net Profit for the period (before Tax, Exceptional and/or Extraordinary Items)	237.44	246.14	307.84	483.58	428.93	1,157.11	234.35	239.40	304.47	473.75	426.10	1,154.78
3	Net Profit for the period before tax (after Exceptional and/or Extraordinary Items)	237.44	246.14	307.84	483.58	428.93	1,157.11	234.35	239.40	304.47	473.75	426.10	1,154.78
4	Net Profit for the Period	176.72	185.20	229.91	361.92	322.07	874.06	173.47	178.45	227.22	351.92	319.80	871.63
5	Total Comprehensive Income for the period [Comprising Profit/ (Loss) for the period (after tax) and Other Comprehensive Income (after tax)]	174.97	184.65	219.68	359.62	309.76	863.94	171.58	178.06	217.01	349.64	307.57	861.60
6	Total Comprehensive Income for the period [Comprising Profit/ (Loss) for the period (after tax) and Other Comprehensive Income (after tax) after non-controlling interest]	174.97	184.65	219.68	359.62	309.76	863.94	171.28	177.80	216.66	349.08	307.10	861.39
7	Equity Share Capital	134.83	134.83	134.83	134.83	134.83	134.83	134.83	134.83	134.83	134.83	134.83	134.83
8	Other Equity												
9	Earnings Per Share of ₹ 10 each (not annualised):												
	(1) Basic (₹)	13.39	14.03	17.72	27.42	25.83	68.14	17.62	18.13	23.61	35.75	35.10	92.15
	(2) Diluted (₹)	13.37	14.02	17.71	27.38	25.82	68.05	17.59	18.10	23.60	35.69	35.09	91.98

- 1. The above unaudited standalone and consolidated financial results for the guarter and six months ended September 30, 2021 were reviewed by the Audit Committee and approved by the Board of Directors of the Company in their respective meetings held on October 29, 2021.
- The above is an extract of the detailed format of quarter and six months Financial results filed with the Stock Exchanges under Regulation 33 of the SEBI (Listing Obligations and Disclosure Requirements) Regulations, 2015. The full format of the quarter and six months financial results are available on the Stock Exchanges websites www.bseindia.com and www.nseindia.com and on the Company's website www.escortsgroup.com.

Place: Faridabad Date: 29/10/2021

For ESCORTS LIMITED Nikhil Nanda (Chairman and Managing Director)

BSES	5	BSES Rajd	lhani Pov	wer Limited,	New Delhi				
	TENDER N	IOTICE	30.10.2021						
Sealed tenders under two Bid System (Unpriced & Priced) is invited for following job from all bidders.									
NIT No.	Brief Item Description	Estimated Cost (₹)	Cost of EMD (₹)	Due Date & Time of Submission	Date & Time of Opening				
NIT NO CMC/BR/ 21-22/RB/CR/ RB/0962	ANNUAL MAINTENANCE CONTRACT FOR EHV GRID SUB-STATIONS/ TR.LINE/ PROTECTION IN BRPL	11.83 Crores	4.73 Lacs	22.11.2021 15:30 HRS	22.11.2021 15:45 HRS				
Cost of each Tender	Document:₹1180/- (Including GST)								
For any query call on 011-49107235 or e-mail on Brpl.Eauction@relianceada.com For details in respect of Equipment/BOM/Services, Qualifying requirements, Terms & conditions, purchase/submission of tender documents etc. please visit our website www.bsesdelhi.com Head (Contracts & Materials)									
	jdhani Power Limited, BSES Bhawan, Nehru Place, New Jephone No.: +91 11 4920 7235 E-mail: brol.eauctio				L2001PLC111527				



HT Media Limited

CIN:- L22121DL2002PLC117874 Registered Office: Hindustan Times House, 2nd Floor, 18-20, Kasturba Gandhi Marg, New Delhi - 110001, India Tel: +91 11 66561608 Fax:+91 11 66561445

Fmail:- cornoratedent@hindustantimes.com

Elitati Corporateuept@filindustatitifies.com website www.iitifiedia.iii									
Statement of Un-audited Consolidated Financial Results for the quarter and six months ended September 30, 2021									
(INR in Lakhs except earnings per share data and ratios)									
Particulars		Quarter ended		Six Mont	Year ended				
	September 30, 2021 Un-audited	June 30, 2021 Un-audited	September 30, 2020 Un-audited	September 30, 2021 Un-audited	September 30, 2020 Un-audited	March 31, 2021 Audited			
Revenue from operations	36,982	24,353	26,074	61,335	42,748	111,729			
Net profit/ (loss) for the period (before tax and/or exceptional items) $ \\$	3,422	(9,039)	(6,537)	(5,617)	(14,037)	(10,319)			
Net profit/ (loss) for the period before tax (after exceptional items)	3,422	(9,039)	(6,537)	(5,617)	(14,037)	(10,636)			
Net profit/ (loss) for the period after tax, non-controlling interest and share in loss of joint venture (after exceptional items)	2,323	(6,704)	(3,860)	(4,381)	(8,999)	(7,084)			
Total comprehensive income/ (loss) for the period [comprising profit/ (loss) for the period after tax, non-controlling interest and share in loss of joint venture and other comprehensive income (after tax)]	, i	(6,630)	(3,464)	(4,272)	(8,696)	(6,661)			
Paid-up equity share capital ** (Face Value - INR 2/- per share)	4,655	4,655	4,655	4,655	4,655	4,655			
Other equity excluding revaluation reserves as per the audited balance sheet						2,04,318			
Securities Premium Account	49,357	*	49,357	49,357	49,357	49,357			
Net Worth (as per the Companies Act, 2013)	2,01,354	*	2,03,812	2,01,354	2,03,812	1,98,060			
Outstanding Debt ***	83,640	*	48,170	83,640	48,170	73,381			
Debt Equity Ratio (in times)	0.34	*	0.26	0.34	0.26	0.29			
Capital Redemption Reserve	2,045	*	2,045	2,045	2,045	2,045			
Debt Service Coverage Ratio (in times)	0.06	*	(0.09)	(0.04)	(0.20)	(0.07)			
Interest Service Coverage Ratio (in times)	3.51	(6.00)	(3.36)	(1.12)	(3.51)	(0.85)			
Earnings/ (Loss) per share (of INR 2/- each) Basic Diluted	Not annualised 1.01 1.00	Not annualised (2.91) (2.91)	Not annualised (1.67) (1.67)	Not annualised (1.90) (1.90)	Not annualised (3.90) (3.90)	(3.07) (3.07)			

* Balance Sheet as on June 30, 2020/June 30, 2021 is not available as part of June, 2020/June, 2021 SEBI results, respectively ** Includes Equity Shares of INR 44 Lakhs held by HT Media Employee Welfare Trust

Date: October 29, 2021

** Outstanding Debt comprises of current borrowings (including current maturities of long term borrowings) and non-current borrowings

- 1. The above is an extract of the detailed format of quarterly financial results filed with the Stock Exchanges under Regulation 33 and Regulation 52, to the extent applicable, of the SEBI (Listing Obligations and Disclosure Requirements) Regulations, 2015. The full format of the quarterly financial results are available on the Stock Exchange websites (www.bseindia.com and www.nseindia.com) and on the Company's website viz. www.htmedia.in. 2. For the other line items referred in regulation 52 (4) of the LODR Regulations, pertinent disclosures have been made to the Stock Exchanges (BSE and NSE) and can be accessed on
- the Stock Exchange websites (www.bseindia.com and www.nseindia.com). The above consolidated financial results for the quarter and six months ended September 30, 2021 were reviewed and recommended by the Audit Committee and approved by the
- Board of Directors at their respective meetings held on October 29, 2021. The Statutory Auditors have conducted a "Limited Review" of the above results pursuant to Regulation 33 and Regulation 52, to the extent applicable, of the Securities and Exchange Board of India (Listing Obligations and Disclosure Requirements) Regulations, 2015, as amended and have issued an unmodified review opinion.
- The consolidated financial results have been prepared in accordance with the Indian Accounting Standards ('Ind AS') prescribed under Section 133 of the Companies Act, 2013 read with Companies (Indian Accounting Standards) Rules, as amended from time to time.

5. Additional information on standardine intalical results is as follows:-									
Particulars		Quarter ended		Six Mont	Year ended				
	September 30, 2021 Un-audited	June 30, 2021 Un-audited	September 30, 2020 Un-audited	September 30, 2021 Un-audited	September 30, 2020 Un-audited	March 31, 2021 Audited			
Revenue from Operations	19,041	11,405	11,931	30,446	19,214	52,810			
Profit/ (Loss) before Tax	1,040	(5,438)	(7,221)	(4,398)	(14,386)	(13,544)			
Profit/ (Loss) after Tax	615	(3,880)	(4,815)	(3,265)	(9,592)	(8,135)			
Total Comprehensive Income/ (Loss)	619	(3,815)	(4,561)	(3,196)	(9,381)	(7,822)			

6. Previous period's figures have been re-grouped/re-classified wherever necessary, to correspond with those of the current period's classification. For and on behalf of the Board of Directors

Chairperson & Editorial Direct



Corporate Identity Number: L15142RJ1987PLC004232 Regd. Office: Bhagwati Sadan, Swami Dayanand Marg, Alwar - 301001 (Raj.) Phone No. 0144-2332358, Fax No. 0144-2332320

website: www.vijaysolvex.com , email id: cs_lodha@dataoils.com

EXTRACT OF STATEMENT OF UNAUDITED CONSOLIDATED FINANCIAL RESULTS FOR THE QUARTER AND HALF YEAR ENDED 30 SEPTEMBER, 2021

				(Ks. in Lacs)
SI. No.	Particulars	Quarter ended 30.09.2021 (Unaudited)	Half year ended 30.09.2021 (Unudited)	Corresponding Quarter ended 30.09.2020 (Unaudited)
1	Revenue from operations	62722.28	128118.71	46501.62
2	Net Profit / (Loss) for the period (before Tax ,Exceptional items and Share of Profit/(Loss) of Associates)	2425.63	4054.85	1383.19
3	Net Profit / (Loss) for the period beforeTax (after Exceptional items and Share of Profit/(Loss) of Associates)	2459.57	4312.69	1440.45
4	Net Profit / (Loss) for the period after Tax, Exceptional items and Share of Profit/(Loss) of Associates	1854.54	3300.25	1091.55
5	Total Comprehensive Income for the period [Comprising Profit/(Loss) for the period (after Tax) and other Comprehensive income (after Tax)]	3408.83	7990.70	1520.98
6	Paid up Equity Share Capital (Face value of Rs. 10/- each)	320.13	320.13	320.13
7	Other Equity excluding Revaluation Reserve (As per Audited Balance Sheet as at 31st March, 2021		23637.85	
8	Earnings Per Share (Face value of Rs. 10/- each) (not annualised) (in Rs.) a) Basic: b) Diluted:	57.93 57.93	103.09 103.09	34.10 34.10

Place: ALWAR

Dated: 29.10.2021

Additional information on Unaudited Standalone financial results is as follows:- (Rs. in Lacs)

•	/ daniel al momation on on addition of an addition	(KS. IN						
	Particulars	Quarter ended 30.09.2021 (Unaudited)	Half year ended 30.09.2021 (Unudited)	Corresponding Quarter ended 30.09.2020 (Unaudited)				
	Revenue from operations	62722.28	128118.71	46501.62				
	Profit Before tax	2425.63	4054.85	1383.19				
	Profit after tax	1820 60	3042 41	1034 29				

- 2 The Unaudited Standalone and Consolidated Financial Results for the quarter and half year ended 30th September, 2021 have been reviewed by the Audit Committee and subsequently approved by the Board of Directors of the Company at its meeting held on 29-10-2021.
- 3 The results have been prepared in accordance with the Companies (Indian Accounting Standards) Rules, 2015 (Ind AS) (as amended time to time) prescribed under section 133 of the Companies Act, 2013 and other recognised accounting practices and policies to the extent applicable.
- 4 The above is an extract of the detailed format of Unaudited Consolidated Financial Results for the quarter and half year ended 30 September, 2021 filed with the Stock Exchange under Regulation 33 of the SEBI (Listing Obligations and Disclosure Requirements) Regulations, 2015. The full format of the Standalone and Consolidated Financial Results are available on the Stock Exchange website (www.bseindia.com) and Company's website (www.vijaysolvex.com). For & on behalf of the Board

Vijay Solvex Limited

sd/-

(VIJAY DATA) **Managing Director** DIN: 00286492

दिया गया है। इसम एसालाना दर, राइड और प्रोक्सिमिटी सेंसर भी है। कंपनी ने कहा कि यह स्मार्टफोन 10 भाषाओं को सपोर्ट करता है।

और

512

सिम


all ही

Ð

चुका है। इस महीने में अब तक 29 दिनों में से 22 दिन इन दोनों की कीमतों में बढ़ोतरी हुई है।

ऑनलाइन आवेदन जमा करने की अंतिम तिथि : 30.11.2021 (सांय 6.00 बजे तक)

सडकें ही नहीं, राष्ट्र का निर्माण भी



HT Media Limited CIN:- L22121DL2002PLC117874

Registered Office: Hindustan Times House, 2nd Floor, 18-20, Kasturba Gandhi Marg, New Delhi - 110001, India

Tel: +91 11 66561608 Fax: +91 11 66561445 Email:- corporatedept@hindustantimes.com Website:- www.htmedia.in

Statement of Un-audited Consolidated Financial Results for the quarter and six months ended September 30, 2021

(INR in Lakhs except earnings per share data and ratios) Year ended Six Months ended Quarter ended March 31, 2021 September 30, Particulars September 30. September 30, June 30, 2021 September 30. Audited 2020 2021 2020 Un-audited 2021 Un-audited Un-audited Un-audited Un-audited 111,729 42.748 61,335 26,074 24,353 36,982 (10,319)Revenue from operations (14,037)(5.617)(6,537)Net profit/ (loss) for the period (before tax and/or exceptional (9.039)3,422 (10,636)(14,037) (5.617)(6.537)Net profit/ (loss) for the period before tax (after exceptional items) (9,039)3,422 (7.084)(8,999)(4,381)(3.860)Net profit/ (loss) for the period after tax, non-controlling interest (6,704)2,323 and share in loss of joint venture (after exceptional items) (6,661)(8.696)(4,272)(3.464)Total comprehensive income/ (loss) for the period [comprising 2,358 (6,630)profit/ (loss) for the period after tax, non-controlling interest and share in loss of joint venture and other comprehensive income 4,655 4,655 4,655 4,655 4,655 Paid-up equity share capital ** (Face Value - INR 2/- per share) 4,655 2,04,318 Other equity excluding revaluation reserves as per the audited 49,357 balance sheet 49,357 49,357 49,357 49,357 Securities Premium Account 1,98,060 2,03,812 2,01,354 2.03.812 2,01,354 Net Worth (as per the Companies Act, 2013) 73,381 48,170 83,640 48,170 83,640 Outstanding Debt ***

0.34

2,045

0.06

3.51

1.01

1.00

Not annualised

Basic

Diluted

Debt Equity Ratio (in times)

Capital Redemption Reserve

Debt Service Coverage Ratio (in times)

Interest Service Coverage Ratio (in times)

Earnings/ (Loss) per share (of INR 2/- each)

Notes: The above is an extract of the detailed format of quarterly financial results filed with the Stock Exchanges under Regulation 33 and Regulation 52, to the extent applicable, of the SEBI (Listing Obligations and Disclosure Requirements) Regulations, 2015. The full format of the quarterly financial results are available on the Stock Exchange websites (www.bseindia.com and www.nseindia.com) and on the Company's website viz. www.htmedia.in.

(6.00)

(2.91)

(2.91)

Not annualised

- For the other line items referred in regulation 52 (4) of the LODR Regulations, pertinent disclosures have been made to the Stock Exchanges (BSE and NSE) and can be accessed on
- the Stock Exchange websites (www.bseindia.com and www.nseindia.com). The above consolidated financial results for the quarter and six months ended September 30, 2021 were reviewed and recommended by the Audit Committee and approved by the Board of Directors at their respective meetings held on October 29, 2021. The Statutory Auditors have conducted a "Limited Review" of the above results pursuant to Regulation 33 and Regulation 52, to the extent applicable, of the Securities and Exchange Board of India (Listing Obligations and Disclosure Requirements) Regulations, 2015, as amended and have issued an unmodified review opinion.
- The consolidated financial results have been prepared in accordance with the Indian Accounting Standards ('Ind AS') prescribed under Section 133 of the Companies Act, 2013 read with Companies (Indian Accounting Standards) Rules, as amended from time to time.
- linformation on standalone financial results is as follows:

(INR in Lakhs)

0.29

2,045

(0.07)

(0.85)

(3.07)

(3.07)

0.26

2,045

(0.20)

(3.51)

(3.90)

(3.90)

Not annualised

0.34

2,045

(0.04)

(1,12)

(1.90)

(1.90)

Not annualised

0.26

2,045

(0.09)

(3.36)

(1.67)

(1.67)

Not annualised

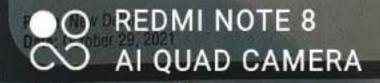
01

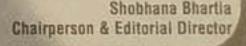
स

Particulars	The second secon	Six Month	Year ended			
	September 30, 2021 Un-audited	June 30, 2021 Un-audited	September 30, 2020 Un-audited	September 30, 2021 Un-audited	September 30, 2020 Un-audited	March 31, 2021 Audited
Revenue from Operations	19,041	11,405	11,931	30,446	19,214	52,810
Profit/ (Loss) before Tax	1,040	(5,438)	(7,221)	(4,398)	(14,386)	(13,544)
Profit/ (Loss) after Tax	615	(3,880)	The state of the s	AND DESCRIPTIONS OF THE PERSON NAMED IN COLUMN TWO IS NOT THE PERSON NAMED IN COLUMN TWO IS NAMED IN COLU	(9,592)	(8,135)
Total Comprehensive Income/ (Loss)	619	(3,815)		THE PERSON NAMED IN COLUMN TWO IS NOT THE OWNER.	(9,381)	(7,822)

6. Previous period's figures have been re-grouped/re-classified wherever necessary, to correspond with those of the current period's classification

For and on behalf of the Board of Directors





^{*} Balance Sheet as on June 30, 2020/June 30, 2021 is not available as part of June, 2020/June, 2021 SEBI results, respectively

^{**} Includes Equity Shares of INR 44 Lakhs held by HT Media Employee Welfare Trust

^{***} Outstanding Debt comprises of current borrowings (including current maturities of long term borrowings) and non-current borrowings